
## Maintenance Manual for the Robotic EndoLaryngeal Flexible (Robo-ELF) Scope


- 1. Review log of last operation and check for problems
- 2. Boot up robot according to user manual but without drape or scope and recalibrate
- 3. Check joystick by testing each of the joystick axes and check that the system moves appropriately.
- 4. Check e-stop by pushing the e-stop button while holding one of the joystick axes and check that the system stops moving.
- 5. Check relay by unpluging the USB cord, which will cause the relay to open, while holding one of the joystick axes and check that the system stops moving.
- 6. Use a multimeter to check that robot case is grounded to earth ground by checking the connectivity between the ground plate in the electronics enclosure and the scope holder enclosure.




- 7. Remove scope holder enclosure cover and check cover and bearing seals for degradation or any sign of penetration.
  - A. Scope manipulator bearing seal
  - B. Cover seal
  - C. Roll bearing seal



- 8. Remove roll stage enclosure cover and check cover and bearing seals for degradation or any sign of penetration.
  - A. Roll bearing seal
  - B. Arm joint seal
  - C. Cover seal



- 9. Remove main enclosure cover and check cover and bearing seals for degradation or any sign of penetration.
  - A. Arm flange seal
  - B. Connector seal
  - C. Cover seal



- 10. Loosen elbow locking collar and check friction collar will not move from the influence of gravity with a 10 pound load applied to the rotation stage enclosure. If the joint does move, tighten the friction collar screws until it does not.
- 11. Loosen tilt locking collar and check friction collar will not move from the influence of gravity with a 10 pound load applied to the rotation stage enclosure. If the joint does move, tighten the friction collar screws until it does not.
- 12. Tighten all locking collars and try to move robot with reasonable operating force, and verify that the robot does not move.